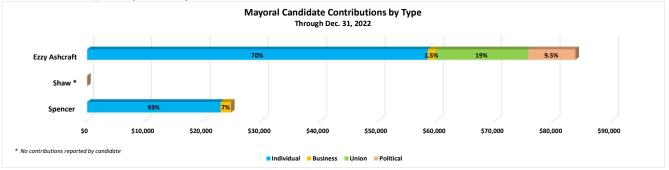


Definitions: Contributions by Location Alameda: Contributions over \$100 from any in individual or entity located in Alameda.

California: Contributions over\$100 from any individual or entity located in California but not in Alameda. Out-of-state: Contributions over \$100 from any individial or entity located outside the State of California.

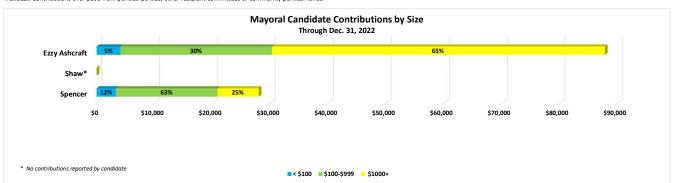


Definitions: Contributions by Donor Type

Individual: Contributions over \$100 from individuals.

Business: Contributions over \$100 from businesses or business PACs. Union: Contributions over \$100 from union and union PACs.

Political: Contributions over \$100 from political parties, other recipient committees or community political funds.



Definitions: Contributions by Size

<\$100: Cumulative contributions under \$100 from any individual or entity.

\$100-\$999: Cumulative contributions between \$100 and \$999 from any individual or entity . \$1000+: Cumulative contributions of \$1000 or more from any individual or entity.



Total amount raised divided by total votes cast for the candidate per the Alameda County Registrar of Voters.

Contributions to Mayoral Candidates \$1000 or more*			
Marilyn Ezzy Ashcraft			
Adam Elsesser	Alameda	\$4,900	
Builds Jobs PAC	Concord	\$4,900	
Boilermakers, Iron Ship Builders, Blacksmiths, Forgers and Helpers Loc 549 PAC	^{al} Sacramento	\$4,900	
Martha Siegel	Alameda	\$4,900	
Paula Mathis	Alameda	\$2,600	
Alameda Fire Fighters Assn.	Alameda	\$2,500	
Iron Workers	Pinole	\$2,500	
Operating Engineers Local Union No. 3	Alameda	\$2,000	
Janet Koike	Berkeley	\$2,000	
Richard Jenkins	Alameda	\$2,000	
Damien Fagan	Alameda	\$2,000	
David Ballati	San Francisco	\$1,500	
IBEW Local 595	Sacramento	\$1,500	
Mathias Masem	Oakland	\$1,500	
Gerald Buchwald	Hillsborough	\$1,270	
Jonah Hendrickson	Oakland	\$1,250	
Ashcraft for Mayor 2018	Alameda	\$1,208	
Doris Gee	Alameda	\$1,100	
Benjamin Eversole	Alameda	\$1,000	
Mini Swift	Alameda	\$1,000	
Robert Doud	Alameda	\$1,000	
Lars G. Hansson	Alameda	\$1,000	
David Bui	Belvedere	\$1,000	
UA Local 342	Concord	\$1,000	
Sheet Metal Workers Local # 104	Livermore	\$1,000	
Natalie Mattey	Alameda	\$1,000	
Northern California Carpenters	Oakland	\$1,000	
Kent Olsen	Alameda	\$1,000	
William Tysseling	Santa Cruz	\$1,000	
Dan McNely	San Leandro	\$1,000	
DRIVE Committee	Washington	\$1,000	
Total		\$57,528	
Trish Spencer			
Karen Miller	Alameda	\$1,710	
Dorothy Freeman	Alameda	\$1,400	
James Sweeney	Alameda	\$1,000	
William Pai	Alameda	\$1,000	
Nancy McKinley	Alameda	\$1,000	
Catherine Bierwith	Alameda	\$1,000	
Total	· ·	\$7,110	
*Includes monetary and non-monetary contributions.			

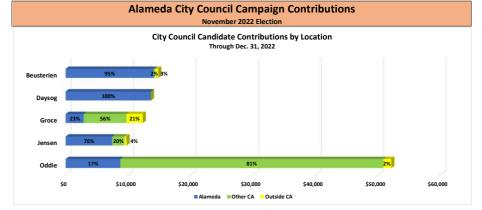
*Includes monetary and non-monetary contributions.

Loans to Mayoral Campaigns*		
Marilyn Ezzy-Ashcraft		
Total		\$0
Barack Obama Shaw		
Total		\$0
Trish Spencer		
Trish Spencer	Alameda	\$3,000
Catherine Bierwith	Alameda	\$183
Total \$3,3		\$3,183

* Outstanding loans only; forgiven loans are included as monetary contributions.

Independent Expenditures for Mayor*				
Independent Expenditure Committee	City	Support	Oppose	
Marily Ezzy-Ash	craft			
Alameda Firefighers PAC	Alameda	\$27,671	\$0	
Barack Obama Shaw				
		\$0	\$0	
Trish Spencer				
A Better Alameda	Alameda	\$6,316	\$0	

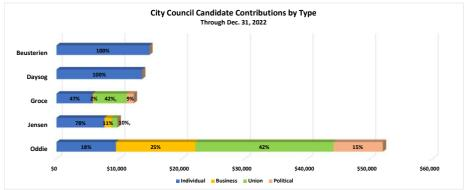
*Amounts reported by General Purpose Committees spent independently supporting (in black) or opposing (in red) a candidate as of Dec. 31, 2022. These are not direct contributions to candidates and are not reflected in the bar graphs.



Definitions: Contributions by Location

Alameda: Contributions over \$100 from any in individual or entity located in Alameda

California: Contributions over\$100 from any individual or entity located in California but not in Alameda. Out-of-state: Contributions over \$100 from any individial or entity located outside the State of California.

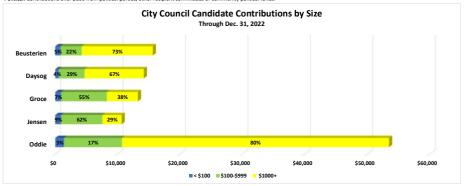


Definitions: Contributions by Donor Type

Individual: Contributions over \$100 from individuals

Business: Contributions over \$100 from businesses or business PACs.

Union: Contributions over \$100 from union and union PACs. Political: Contributions over \$100 from political parties, other recipient committees or community political funds.



Definitions: Contributions by Size

<\$100: Cumulative contributions under \$100 from any individual or entity.

\$100-\$999: Cumulative contributions between \$100 and \$999 from any individual or entity .

\$1000+: Cumulative contributions of \$1000 or more from any individual or entity.



Total amount raised divided by total votes cast for the candidate per the Alameda County Registrar of Voters.

Contributions to Council Car	ndidates \$1000 or	more*	
Paul Beusterien			
Paul Beusterien	Alameda	\$11,410	
Total		\$11,410	
Tony Da	ysog		
Tony Daysog	Alameda	\$8,800	
Reyla Graber	Alameda	\$1,500	
Total		\$10,300	
Hannah (Groce		
Sheet Metal Workers Local 104	Livermore	\$2,000	
Alameda Firefighters Union	Alameda	\$1,000	
Drive Committee	Washington	\$1,000	
Sprinkler Fitters & Apprentices Local 483	Hayward	\$1,000	
Total		\$5,000	
Tracy Je	nsen		
Reel Campaign Strategies	Alameda	\$1,100	
Alameda Firefighters Union	Alameda	\$1,000	
Madlyn Murphy	Alameda	\$1,000	
Total		\$3,100	
Jim Od	die		
IBEW Local 595	Sacramento	\$4,900	
Variphy Inc.	Lafayette	\$4,900	
Rob Bonta for CA Attorney General 2022	Sacramento	\$4,900	
Sheet Metal Workers Local Union 104 PAC	Livermore	\$4,500	
California Waste Solutions	San Jose	\$4,100	
Ky Troung	Alameda	\$3,000	
Laborer's Local 304	Sacramento	\$2,500	
U.A. Local 342 P.A.C. Fund	Concord	\$2,500	
Operating Engineers Union PAC	Alameda	\$2,000	
Mia Bonta for Assembly 2022	Sacramento	\$1,500	
Alameda sushi house	Alameda	\$1,500	
Turbo Auto Body, Inc.	Oakland	\$1,500	
DRIVE Committee	Washington	\$1,000	
District Council of Iron Workers	Pinole	\$1,000	
Jay Capiz	San Francisco	\$1,000	
Sprinkler Fitters & Apprentices Local 483	Hayward	\$1,000	
Alameda Firefighters Union	Alameda	\$1,000	
Total		\$42,800	

*Includes monetary and non-monetary contributions.

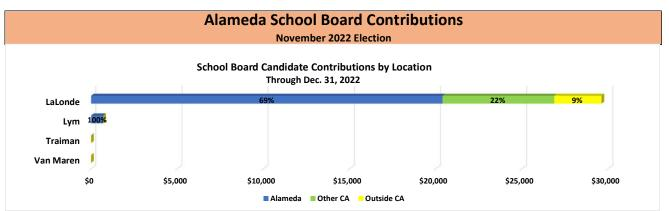
Loans to City Council Campaigns*				
Paul Beusterier	Paul Beusterien			
Total		\$0		
Tony Daysog				
Total		\$0		
Hannah Groce				
Total		\$0		
Tracy Jensen				
Tracy Jensen	Alameda	\$900		
Total		\$900		
Jim Oddie				
Jim Oddie	Alameda	\$225		
Total		\$225		

* Outstanding loans only; forgiven loans are included as monetary contributions. Updated Oct. 22, 2022.

Independent Expenditures for City Council*				
General Purpose Committee	City	Support	Oppose	
Paul Beuste	rien			
A Better Alameda	Alameda	\$6,316	\$0	
Tony Days	og			
A Better Alameda	Alameda	\$6,316	\$0	
Hannah Groce				
Alameda Firefighters Union PAC	Alameda	\$7,090	\$0	
Tracy Jensen				
Alameda Firefighters Union PAC	Alameda	\$12,133	\$0	
Jim Oddie				
Alameda Firefighters Union PAC	Alameda	\$12,133	\$0	
*Amounts reported by General Purpose Committees spent independently supporting (in				

black) or opposing (in red) a candidate as of Dec. 31, 2022. These are not direct

contributions to candidates and are not reflected in the bar graphs.

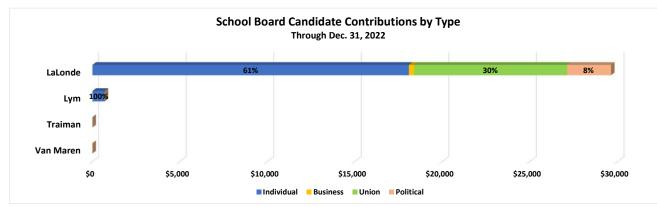


Definitions: Contributions by Location

Alameda: Contributions over \$100 from any in individual or entity located in Alameda.

California: Contributions over\$100 from any individual or entity located in California but not in Alameda.

Out-of-state: Contributions over \$100 from any individial or entity located outside the State of California.



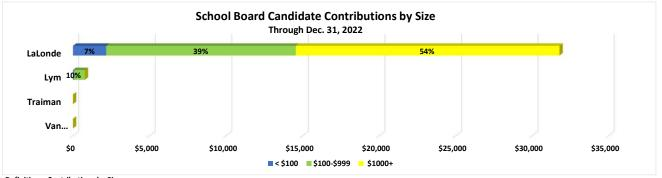
Definitions: Contributions by Donor Type

Individual: Contributions over \$100 from individuals.

Business: Contributions over \$100 from businesses or business PACs.

Union: Contributions over \$100 from union and union PACs.

Political: Contributions over \$100 from political parties, other recipient committees or community political funds.



Definitions: Contributions by Size

<\$100: Cumulative contributions under \$100 from any individual or entity.

\$100-\$999: Cumulative contributions between \$100 and \$999 from any individual or entity .

\$1000+: Cumulative contributions of \$1000 or more from any individual or entity.

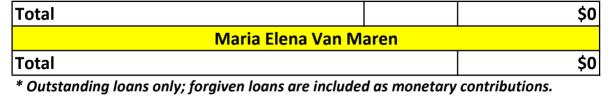
School Board Candidates Amount Raised Per Votes Received November 2022 election				
\$2.50				\$2.16
\$2.00				
\$1.50				
\$1.00				
\$0.50			44.44	
\$0.00	\$0.00	\$0.00	\$0.04	
90.00	Van Maren	Traiman	Lym	LaLonde

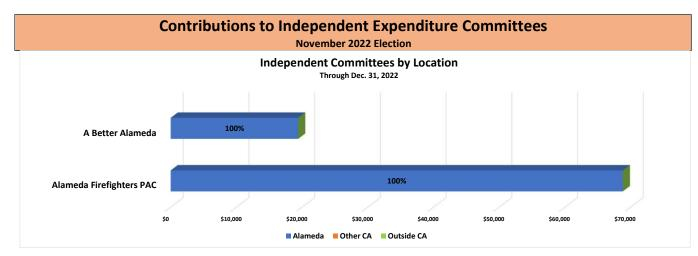
Total amount raised divided by total votes cast for the candidate per the Alameda County Registrar of Voters.

Contributions to School Board Candidates		
\$1000 or more*		
Ryan Lalor	nde	
Christopher Moody	Alameda	\$5 <i>,</i> 935
Alameda Education Assn	Alameda	\$2 <i>,</i> 857
PACE of California School Employees Assn	Sacramento	\$1,400
Ryan LaLonde	Alameda	\$1,041
U.A. Local 342 PAC Fund	Concord	\$1,000
DRIVE Committee	Washington	\$1,000
Meredith Orthwein	Alameda	\$1,000
Gary K Lym for School Board 2022	Alameda	\$1,000
Sheet Metal Workers Local 104	Livermore	\$1,000
IBEW Local 595	Sacramento	\$1,000
Total		\$17,233
Gary Lyr	n	
Total		\$0
Leland Traiman		
Total		
Maria Elena Van Maren		
Total		\$0

*Includes monetary and non-monetary contributions

Loans to School Board Campaigns*		
Ryan Lalonde		
Ryan Lalonde	Alameda	\$750
Total		\$750
Gary Lym		
Gary Lym	Alameda	\$4,000
Total		\$4,000
Leland Traiman		

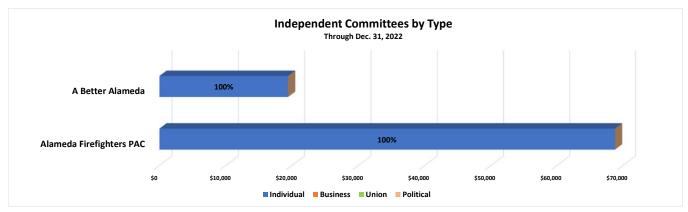




Definitions: Contributions by Contributor Location

Alameda: Contributions over \$100 from any in individual or entity located in Alameda.

California: Contributions over\$100 from any individual or entity located in California but not in Alameda. Out-of-state: Contributions over \$100 from any individial or entity located outside the State of California.



Definitions: Contributions by Contributor Type

Individual: Contributions over \$100 from individuals.

Business: Contributions over \$100 from businesses or business PACs.

Union: Contributions over \$100 from unions and union PACs.

Political: Contributions over \$100 from political parties, other recipient committees or community political funds.



Definitions: Contributions by Size

<\$100: Cumulative contributions under \$100 from any individual or entity.

\$100-\$999: Cumulative contributions between \$100 and \$999 from any individual or entity .

\$1000+: Cumulative contributions of \$1000 or more from any individual or entity.

Contributions to Independent Expenditure Committees \$1000 or more*			
A Bett	A Better Alameda		
Reyla Graber	Alameda	\$4,000	
Gretchen Mackler-Lipow	Alameda	\$2,000	
Roberta Hough	Alameda	\$1,500	
Dorothy Freeman	Alameda	\$1,300	
Kira Comini	Alameda	\$1,000	
Dennis Cox	Alameda	\$1,000	
Karen Lithgow	Alameda	\$1,000	
James Sweeney	Alameda	\$1,000	
Total		\$12,800	
Alameda Firefighters PAC			
Total		\$0	

*Includes monetary and non-monetary contributions